CONVEYOR TYPE SINGLE TANK DISHWASHER

BOOSTER UNDERNEATH / BOOSTER UNDERNEATH (V)



POWER

Superior washing results.
Sustained pressure powered by
ABB motor. Stainless steel built
bolt-on impeller housing.



DURABLE



Stainless steel chamber build. Built from industrial grade 304 stainless steel. *ENDURING* performance with zero-trouble experience.

SPACE

Bonus headroom as entire booster tank assembly is repositioned. Designed to fit into kitchens or *SPACE* with low ceiling and high demand.



TECHNICAL DATA

Model: GT-CR1 (BU) / GT-CR1 (BUV)

Dimensions (mm): 1150 (W) x 695 (D) x 1640 (H)

Loading height (mm): 450

Rack type (mm): 500 x 500

Machine net weight 247 kg

ELECTRICAL POWER LOADING

Voltage: 380V ~ 415V | 50Hz | 3 Phase

Electrical loading: 39 kW | 55 A (Alternative Heating)

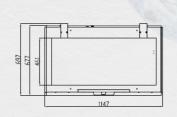
48 kW | 67 A (Full Heating)

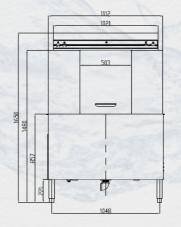
Wash tank heater: 9 kW

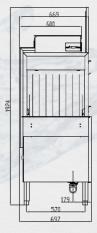
Booster tank heater: 4 x 9 kW

Wash pump: 1.5 kW ABB motor

Conveyor motor: 0.55 kW







OPERATING INFORMATION

Wash temperature: 55°C - 65°C Rinse temperature: 82°C - 90°C

Wash rate (per hour): 225 racks, 6075 6" plates

Rinse usage: <1 liter(s) per rack

Wash tank capacity: 83 liters
Booster tank capacity: 21 liters

Heating mode: Available in Electric or Steam

Chemical dispensers: Optional G-Star L dispenser (sold seperately)

Automated Drain pump: NA

Exhaust hood: Optional fitting (sold seperately)